

### Market Movement from 27<sup>th</sup> May 2019 to 01<sup>st</sup> Jun 2019

- NY future started this week with good gain and consolidation with some mill fixation and fund buying but gave away all the gain in the later part. Spec's short position and better new crop give pressure and close week with minor loss.
- US export sales for the week was impressive for consecutive second week and sales surpassed 16 M bales and shipment also in line to meet the target.
- Indian physical market remained firm with tight range. Foreign future did not weigh on Indian physical market. MCX Cotton futures remained volatility but remained equal or lower to physicalcotton market. It shows nobody is willing to take delivery from MCX exchange.
- Due to Low arrival and slow ginning, cotton rate remained firm despite down trend in future.
- Due to Low arrival and slow ginning rate remain firm despite down trend in future.
- Gujarat 29 mm Cotton sold between 45,850 to 46,450 Rs/Candy.
- All India arrival daily arrivals remained between 15,000 to 20,000 bales.
- Daily arrivals in Gujarat were nearly 5,000 to 6,000 bales.
- NY Jul futures w/w lost 0.31 cents.
- Indian Rupee remained stable between 69.49 to 69.87 during this week.



### Global

### US Weekly Export Sales

- Net UPLAND sales of 2,88,800 RB for 2018-2019 were down 24 percent from the previous week, but up 17 percent from the prior 4-week average. Increases were reported for Vietnam (1,20,700 RB, including 500 RB switched from China, 500 RB switched from South Korea), India (77,700 RB), Turkey (29,000 RB), Pakistan (14,200 RB), and Indonesia (9,600 RB, including 400 RB switched from Japan).
- For 2019-2020, net UPLAND sales of 1,36,200 RB were primarily for Mexico (23,600 RB), Indonesia (23,000 RB), Turkey (20,400 RB), Vietnam (20,400 RB), and China (15,400 RB). Exports of 4,10,600 RB were up 18 percent from the previous week and from the prior 4-week average.

US Export Sales	23-May-2019		
Marketing Year 2018-19			
Upland Gross Sales	2,99,400		
Cancellation	10,600		
Net Upland Sales	2,88,800		
PIMA Gross Sales	4,100		
Cancellation	2,600		
Net PIMA Sales	1,500		
Total Gross Sales	3,03,500		
Total Cancellation	13,200		
Total Net Sales	2,90,300		
Shipme	ents		
UPLAND	4,10,600		
PIMA	<mark>3</mark> 2,100		
Total Shipment	4,42,700		
Marketing Ye	ar 2019-20		
Net Upland Sales	1,36,200		
Net PIMA Sales	0		
Total Net Sales	1,36,200		
All Figures in US	Running Bale		

- UPLAND Exports were primarily to Vietnam (1,18,400 RB), Turkey (74,900 RB), China (50,100 RB), India (34,100 RB), and Indonesia (29,600 RB).
- Net sales of PIMA totaling 1,500 RB were reported for Pakistan (1,200 RB), Thailand (1,000 MT), India (800 RB), Bangladesh (700 RB), and South Korea (300 RB), were partially offset by reductions for China (2,200 RB) and Brazil (200 RB).
- PIMA Exports of 32,100 RB were up noticeably from the previous week and from the prior 4-week average. The destinations were China (15,700 RB), India (10,700 RB), Pakistan (1,700 RB), Thailand (1,100 RB), and Turkey (1,000 RB).

### China Cotton Auction

### **Cumulative Update**

China Sold May Month cumulative turnover (5-31 May) of reserve cotton was 203,000 tons (5.71 Lakh Indian Bls), and the turnover rate was 91.00%.

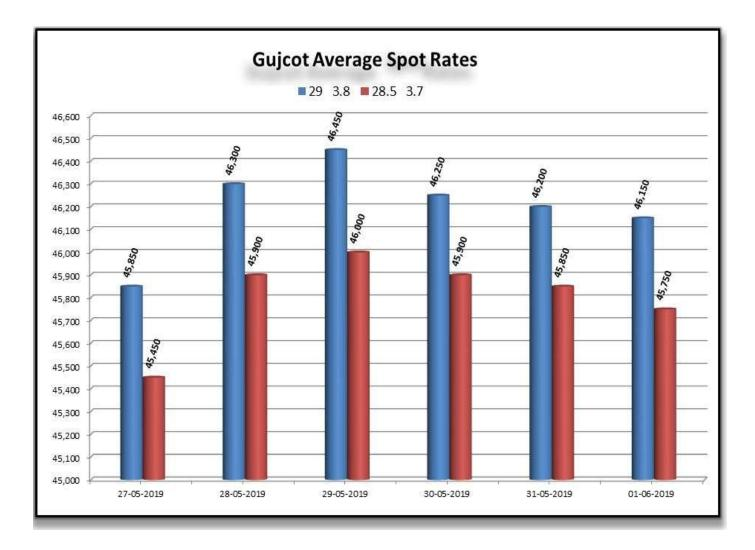


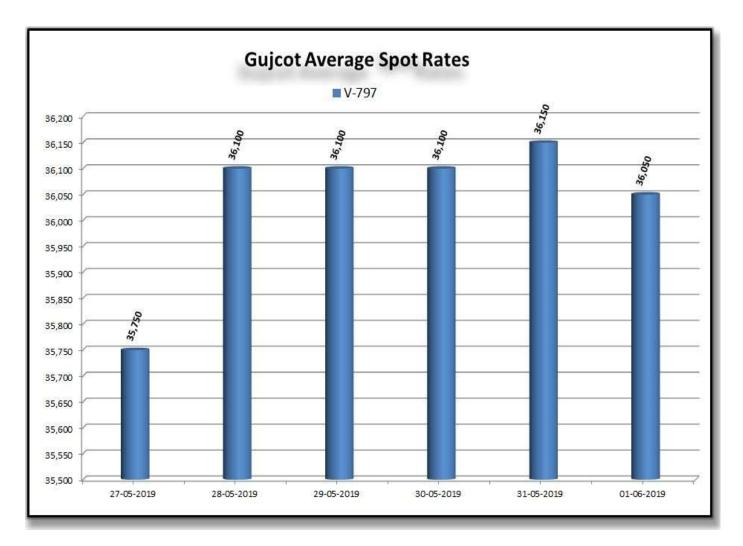
# GUJCOT TRADE ASSOCIATIONWEEKLY REPORT01-JUN-2019

	Average Rate Of Last week						
	/ariety Staple Length	Mic.	Price Range				
variety			Low	High	Average Of 6 Days		
Shankar 6	29	3.8	45,850	46,450	46,200		
Shankar 6	28.5	3.7	45,450	46,000	45,808		
Shankar 6	28	3.6	No Quote	No Quote	No Quote		
Shankar 6	27	3.2	No Quote	No Quote	No Quote		
Shankar 6	26	3.0	No Quote	No Quote	No Quote		
<b>V-797</b> 13% Trash		35,750	36,150	36,042			
Ν	MCX Spot Rate			22,440	22,337		
USI	D Exchange Rate		69.49	69.87	69.71		

Rate Of Last Week						
Date	29 3.8	28.5 3.7	V-797	MCX Spot Rate	USD-INR Exchange	
27-05-2019	45,850	45,450	35,750	22,090	69.49	
28-05-2019	46,300	45,900	36,100	22,350	69.69	
29-05-2019	46,450	46,000	36,100	22,420	69.83	
30-05-2019	46,250	45,900	36,100	22,440	69.87	
31-05-2019	46,200	45,850	36,150	22,360	69.68	
01-06-2019	46,150	45,750	36,050	22,360	69.68	





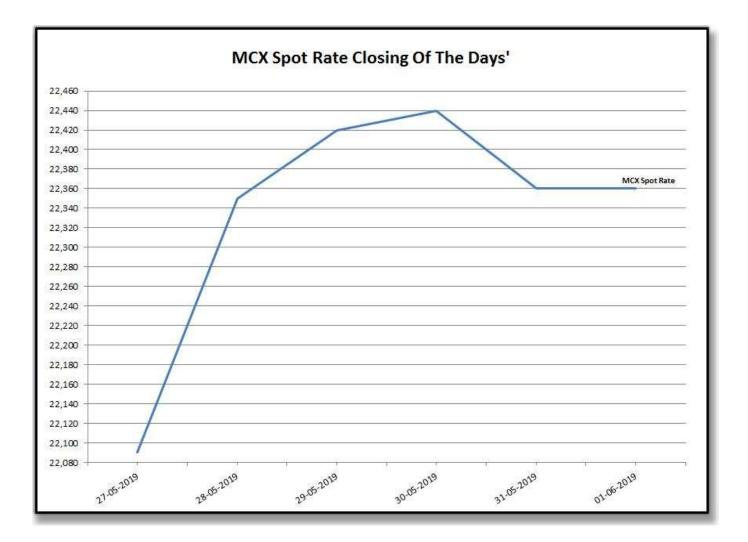


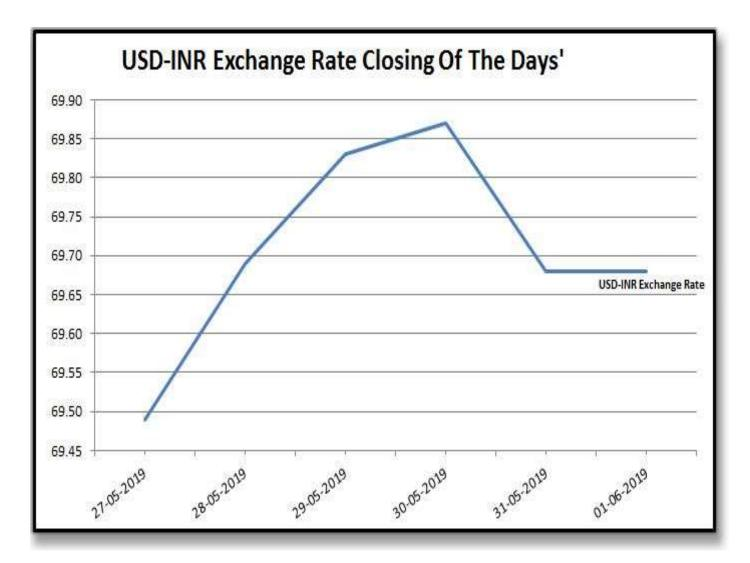


## **GUJCOT TRADE ASSOCIATION**

WEEKLY REPORT

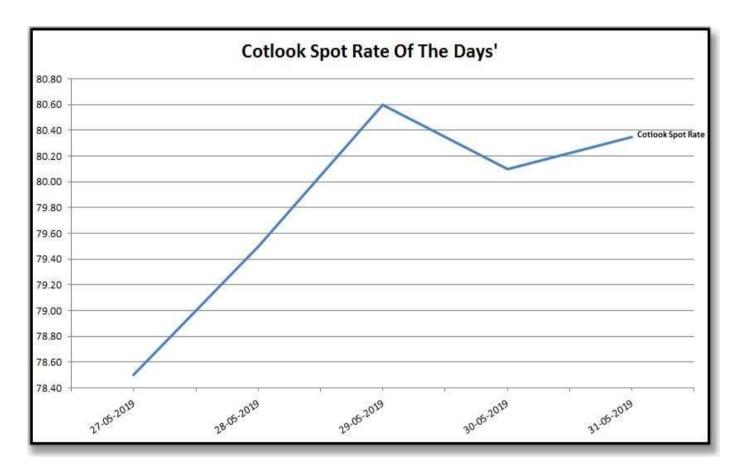
01-JUN-2019

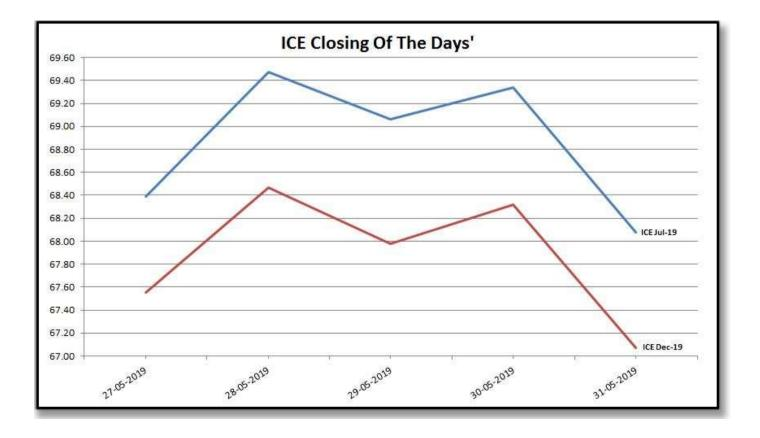






Foreign Indices					
	Cotlook	ICE			
Date	Spot Rate	Jul-19	Dec-19		
27-05-2019	78.50	68.39	67.55		
28-05-2019	79.50	69.47	68.47		
29-05-2019	80.60	69.06	67.98		
30-05-2019	80.10	69.34	68.32		
31-05-2019	80.35	68.08	67.07		

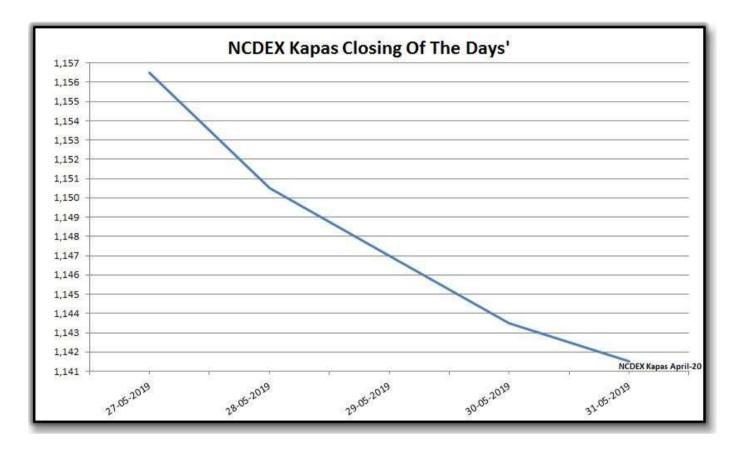


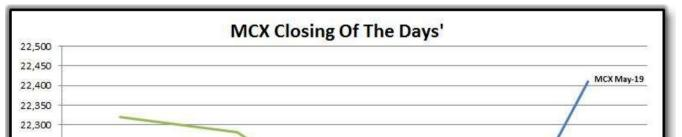


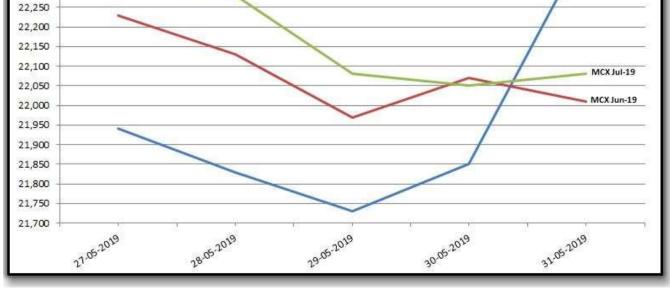
#### www.gujcot.com



Indian Indices					
	NCDEX Kapas				
Date	30-Apr-19	May-19	Jun-19	Jul-19	
27-05-2019	1156.50	21,940	22,230	22,320	
28-05-2019	1150.50	21,830	22,130	22,280	
29-05-2019	1147.00	21,730	21,970	22,080	
30-05-2019	1143.50	21,850	22,070	22,050	
31-05-2019	1141.50	22,410	22,010	22,080	





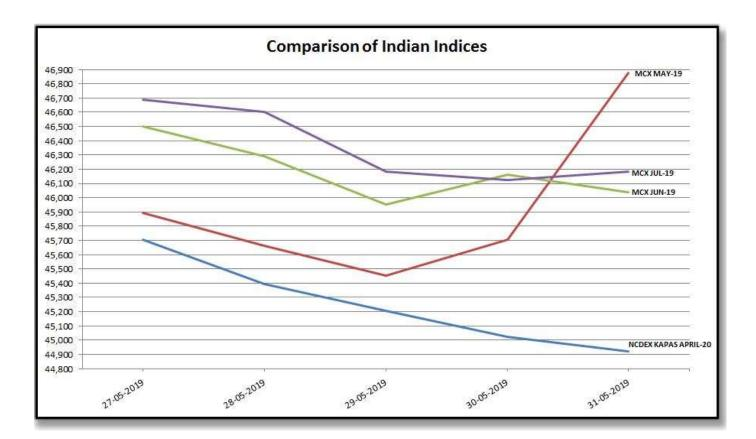


#### www.gujcot.com



Indian Indices in Candy Rate					
Dut	NCDEX Kapas		МСХ		
Date	April	May-19	Jun-19	Jul-19	
27-05-2019	45,705	45,892	46,498	46,687	
28-05-2019	45,391	45,662	46,289	46,603	
29-05-2019	45,208	45,453	45,955	46,185	
30-05-2019	45,025	45,704	46,164	46,122	
31-05-2019	44,921	46,875	46,038	46,185	

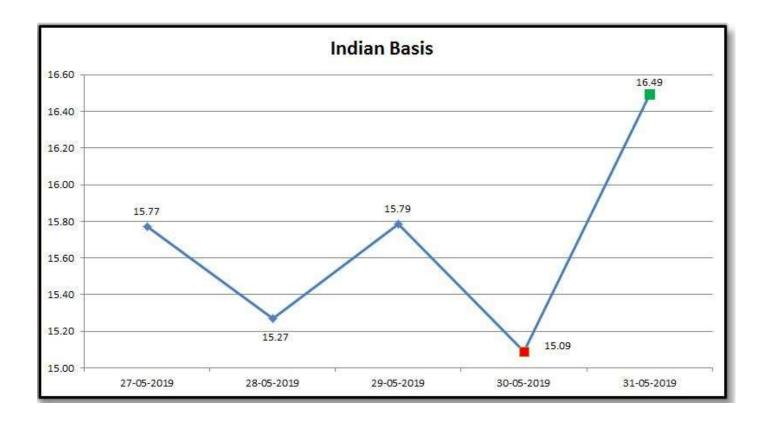
Remark :- For NCDEX Kapas we have taken seed rate 500/20 Kg to convert in Candy.





### GUJCOT TRADE ASSOCIATION WEEKLY REPORT 01-JUN-2019

Indian Basis					
DATE	29 MM	USD-INR	CENTS/LB	ICE JUL	BASIS
27-05-2019	45,850	69.49	84.16	68.39	15.77
28-05-2019	46,300	69.69	84.74	69.47	15.27
29-05-2019	46,450	69.83	84.85	69.06	15.79
30-05-2019	46,250	69.87	84.43	69.34	15.09
31-05-2019	46,200	69.68	84.57	68.08	16.49





### IN THE WEEK AHEAD

- Monday at 3:00 p.m. Central Crop Progress and Condition
- Thursday at 7:30 a.m. Central Export Sales Report
- Thursday at 2:30 p.m. Central Cotton-on-Call
- Friday at 2:30 p.m. Central Commitment of Traders

### One stop solution for all cotton related reports and information.

### Visit <u>https://www.gujcot.com</u>. It's updated every day in real time.

### You can view

- Gujarat Daily Spot Rate at 5:30 pm and Historical Data
- Gujarat Latest Pressing Report and Historical Data
- Daily Weather Report
- Cotton Advisory Board Balance sheet and Area, Production, Yield reports from cotton season 1991-1992 to 2017-2018 estimate available from Menu->Reports
- All Historical Gujcot Weekly Reports Menu->Reports
- All India Cotton Sowing data
- Gujarat Cotton Sowing District wise Report
- US Export Sales Report
- US Crop Progress Report
- China Cotton Auction Update
- International Cotton Indices and Spot Rates.
- USDA WASDE Report
- ICE Cotton On Call Report
- And All other National & International reports and upcoming events

### **Report Sponsors:**

Click on Sponsor's Logo to visit Sponsor's Website

### LDC. Louis Dreyfus Company

### **Jaydeep Cotton Fibres Pvt. Ltd**



### Report prepared by

Kalpesh Patel

Manager

**Gujcot Trade Association**